

SunPower[®] X22-360-C-AC | Residential AC Module Series

Design-Driven Advantages

- #1 module aesthetics and efficiency¹
- Unmatched module reliability²
- No electrolytic capacitors
- 25-year Combined Power and Product Warranty

Maximize Value for Roof

- Size system for roof, not string inverter
- Optimize performance of each module

Expand Deployment Options

- · Complex roofs and partial shading
- Small systems
- System expandability

Simplify & Speed Installation

- · Factory-integrated microinverter
- Robust, double-locking AC connectors
- Design flexibility offsite and onsite
- No DC string sizing process
- Fewer installation steps than competing systems
- Intuitive commissioning

Component of Complete System

- Built for use with SunPower[®] InvisiMount[™] and the SunPower Monitoring System
- · Superior system reliability and aesthetics





	Ţ	5	7



Optimize System and Installation Efficiency

SunPower® AC Modules, which include a factory-integrated SunPower microinverter, provide a revolutionary combination of high efficiency, high reliability, and module-level DC-to-AC power conversion. Designed specifically for use with SunPower InvisiMount[™] and the SunPower Monitoring System, SunPower AC Modules enable rapid installation, best-in-class system aesthetics, and intuitive visibility into system performance. All this comes with the best Combined Power and Product Warranty in the industry.

sunpower.com



SunPower[®] X22-360-C-AC | Residential AC Module Series

Power Data		
SPR-X22-360-C-AC		
Nominal Power ³ (Pnom)	360 W	
Power Tolerance	+5/-0%	
Avg. Panel Efficiency ⁴	22.2%	
Temp. Coef. (Power)	−0.29%/°C	
	• Three bypass diodes	
Shade Tolerance	 Integrated module-level maximum power 	
	point tracking	

AC Electrical Data		
Output @ 240 V (min./nom./max.)	211/240/264 V	
Output @ 208 V (min./nom./max.)	183/208/229 V	
Operating Frequency (min./nom./max.)	59.3/60.0/60.5 Hz	
Output Power Factor (min.)	0.99	
AC Max. Continuous Output Current @ 240 V	1.33 A	
AC Max. Continuous Output Current @ 208 V	1.54 A	
AC Max. Cont. Output Power	320 W	
DC/AC CEC Conversion Efficiency	96.0%	
Max. Units Per 20 A Branch Circuit @ 240 V	12 (single phase)	
Max. Units Per 20 A Branch Circuit @ 208 V	10 (two pole)	
No active phase balancing for 3 phase		
installations		

Mechanical Data		
Solar Cells 96 Monocrystalline Maxeon Gen III		
Front Glass	High-transmission tempered glass with anti-reflective coating	
Environmental Rating	Outdoor rated	
Frame	Class 1 black anodized (highest AAMA rating)	
Weight	45.5 lbs (20.6 kg)	
Recommended Max. Module Spacing	1.3 in. (33 mm)	

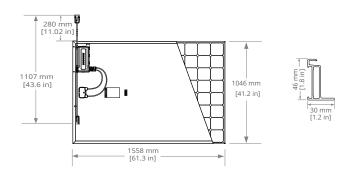
¹Highest of over 3,200 silicon solar panels, Photon Module Survey, Feb. 2014 ²#1 rank in "PV Module Durability Initiative Public Report," Fraunhofer CSE, Feb 2013. Five out of the top eight largest manufacturers were tested. Campeau, Z. et al. "SunPower Module Degradation Rate," SunPower white paper, Feb 2013. See www.sunpower.com/facts for details. ³Standard Test Conditions (1000 W/m² irradiance, AM 1.5, 25° C). NREL calibration standard: SOMS current, LACCS FF and voltage. All DC voltage is fully contained within the module.

⁴Based on average of measured power values during production.

See www.sunpower.com/facts for more reference information. For more details, see extended datasheet: www.sunpower.com/datasheets.

Tested Operating Conditions		
Operating Temp.	-40° F to +185° F (-40° C to +85° C)	
Max. Ambient Temp.	122° F (50° C)	
Max. Load	Wind: 62 psf, 3000 Pa, 305 kg/m² front & back Snow: 125 psf, 6000 Pa, 611 kg/m² front	
Impact Resistance	1 inch (25 mm) diameter hail at 52 mph (23 m/s)	

	Warranties and Certifications
Warranties	 25-year limited power warranty 25-year limited product warranty
	 UL listed to UL 1741, including: IEEE1547/1547a and IEEE1547.1/1547.1a Utilit Interactive PV Rapid Shutdown Equipment Equipment Grounding UL 6703, UL 9703 Connectors and cables (loac break disconnection) UL 1703 PV Modules (Type 2 fire rating)
Certifications	 Enables installation in accordance with: NEC 690.6 NEC 690.12 Rapid Shutdown (inside and outsic the array) NEC 690.15 AC Connectors, 690.33(A) – (E)(1)
	FCC and ICES-003 Class B
	When used with InvisiMount racking (UL 2703): • Integrated grounding and bonding • Class A fire rated
PID Test	Potential-induced degradation free



Please read the safety and installation instructions for details.

Document # 516046 Rev D /LTR_US

©December 2016 SunPower Corporation. All rights reserved. SUNPOWER, the SUNPOWER logo, MAXEON and InvisiMount are trademarks or registered trademarks of SunPower Corporation in the U.S. and other countries as well. Specifications included in this datasheet are subject to change without notice.



SunPower[®] X21-345-C-AC | Residential AC Module Series

Design-Driven Advantages

- #1 module aesthetics and efficiency¹
- Unmatched module reliability²
- No electrolytic capacitors
- 25-year Combined Power and Product Warranty

Maximize Value for Roof

- Size system for roof, not string inverter
- Optimize performance of each module

Expand Deployment Options

- · Complex roofs and partial shading
- Small systems
- System expandability

Simplify & Speed Installation

- · Factory-integrated microinverter
- Robust, double-locking AC connectors
- Design flexibility offsite and onsite
- No DC string sizing process
- Fewer installation steps than competing systems
- Intuitive commissioning

Component of Complete System

- Built for use with SunPower[®] InvisiMount[™] and the SunPower Monitoring System
- · Superior system reliability and aesthetics





	U	7



Optimize System and Installation Efficiency

SunPower® AC Modules, which include a factory-integrated SunPower microinverter, provide a revolutionary combination of high efficiency, high reliability, and module-level DC-to-AC power conversion. Designed specifically for use with SunPower InvisiMount[™] and the SunPower Monitoring System, SunPower AC Modules enable rapid installation, best-in-class system aesthetics, and intuitive visibility into system performance. All this comes with the best Combined Power and Product Warranty in the industry.

sunpower.com



SunPower[®] X21-345-C-AC | Residential AC Module Series

	Power Data	
	SPR-X21-345-C-AC	SPR-X21-335-C-AC
Nominal Power ³ (Pnom)	345 W	335 W
Power Tolerance	+5/-0%	+5/-0%
Avg. Panel Efficiency ⁴	21.5%	21.0%
Temp. Coef. (Power) –0.29%/°C		Э%/°С
	• Three by	pass diodes
Shade Tolerance	 Integrated module-letter 	evel maximum power
	point tr	acking

AC Electrical Data		
Output @ 240 V (min./nom./max.)	211/240/264 V	
Output @ 208 V (min./nom./max.)	183/208/229 V	
Operating Frequency (min./nom./max.)	59.3/60.0/60.5 Hz	
Output Power Factor (min.)	0.99	
AC Max. Continuous Output Current @ 240 V	1.33 A	
AC Max. Continuous Output Current @ 208 V	1.54 A	
AC Max. Cont. Output Power	320 W	
DC/AC CEC Conversion Efficiency	96.0%	
Max. Units Per 20 A Branch Circuit @ 240 V	12 (single phase)	
Max. Units Per 20 A Branch Circuit @ 208 V	10 (two pole)	
No active phase balancing for 3 phase		
installations		

Mechanical Data		
Solar Cells 96 Monocrystalline Maxeon Gen III		
Front Glass	High-transmission tempered glass with anti-reflective coating	
Environmental Rating	Outdoor rated	
Frame	Class 1 black anodized (highest AAMA rating)	
Weight	45.5 lbs (20.6 kg)	
Recommended Max. Module Spacing	1.3 in. (33 mm)	

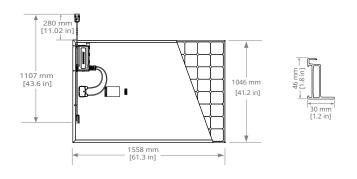
¹Highest of over 3,200 silicon solar panels, Photon Module Survey, Feb. 2014 ²#1 rank in "PV Module Durability Initiative Public Report," Fraunhofer CSE, Feb 2013. Five out of the top eight largest manufacturers were tested. Campeau, Z. et al. "SunPower Module Degradation Rate," SunPower white paper, Feb 2013. See www.sunpower.com/facts for details. ³Standard Test Conditions (1000 W/m² irradiance, AM 1.5, 25° C). NREL calibration standard: SOMS current, LACCS FF and voltage. All DC voltage is fully contained within the module.

⁴Based on average of measured power values during production.

See www.sunpower.com/facts for more reference information. For more details, see extended datasheet: www.sunpower.com/datasheets.

Tested Operating Conditions		
Operating Temp.	-40° F to +185° F (-40° C to +85° C)	
Max. Ambient Temp.	122° F (50° C)	
Max. Load	Wind: 62 psf, 3000 Pa, 305 kg/m² front & back Snow: 125 psf, 6000 Pa, 611 kg/m² front	
Impact Resistance	1 inch (25 mm) diameter hail at 52 mph (23 m/s)	

	Warranties and Certifications
Warranties	 25-year limited power warranty 25-year limited product warranty
	 UL listed to UL 1741, including: IEEE1547/1547a and IEEE1547.1/1547.1a Utility Interactive PV Rapid Shutdown Equipment Equipment Grounding UL 6703, UL 9703 Connectors and cables (load break disconnection) UL 1703 PV Modules (Type 2 fire rating)
Certifications	 Enables installation in accordance with: NEC 690.6 NEC 690.12 Rapid Shutdown (inside and outsid the array) NEC 690.15 AC Connectors, 690.33(A) – (E)(1)
	FCC and ICES-003 Class B
	When used with InvisiMount racking (UL 2703): • Integrated grounding and bonding • Class A fire rated
PID Test	Potential-induced degradation free



Please read the safety and installation instructions for details.

Document # 515215 Rev D /LTR_US

©December 2016 SunPower Corporation. All rights reserved. SUNPOWER, the SUNPOWER logo, MAXEON and InvisiMount are trademarks or registered trademarks of SunPower Corporation in the U.S. and other countries as well. Specifications included in this datasheet are subject to change without notice.



SunPower[®] X21-335-BLK-D-AC | Residential AC Module Series

Design-Driven Advantages

- #1 module aesthetics and efficiency¹
- Unmatched module reliability²
- No electrolytic capacitors
- 25-year Combined Power and Product Warranty
- · California Rule 21 Phase 1 compliant

Maximize Value for Roof

- Size system for roof, not string inverter
- Optimize performance of each module

Expand Deployment Options

- Complex roofs and partial shading
- Small systems
- System expandability

Simplify & Speed Installation

- Factory-integrated microinverter
- Robust, double-locking AC connectors
- Design flexibility offsite and onsite
- No DC string sizing process
- Fewer installation steps than competing systems
- Intuitive commissioning

Component of Complete System

- Built for use with SunPower[®] InvisiMount[™] and the SunPower Monitoring System (PVS5x)
- · Superior system reliability and aesthetics





SunPower® AC modules, which include a factory-integrated SunPower microinverter, provide a revolutionary combination of high efficiency, high reliability, and module-level DC-to-AC power conversion. Designed specifically for use with SunPower InvisiMount[™] and the SunPower Monitoring System, SunPower AC modules enable rapid installation, best-in-class system aesthetics, and intuitive visibility into system performance. All this comes with the best Combined Power and Product Warranty in the industry.

Grid Support Utility-Interactive Smart Inverter

SunPower's new Type D AC module is UL tested and certified to UL 1741 SA and provides advanced smart inverter functions. SunPower Type D AC modules are fully compliant with the California Rule 21 Phase 1 requirements, and the Rule 21 grid profile is easily set during commissioning with SunPower PVS5x monitoring hardware.

sunpower.com





SunPower[®] X21-335-BLK-D-AC | Residential AC Module Series

		AC Electrical Data ³	
SRD Profile		IEEE 1547a-2014 ³ (default settings) min. / nom. / max.	CA Rule 21 ³ min. / nom. / max.
Frequency (Hz)		59.5 / 60.0 / 60.5	58.5 / 60.0 / 60.5
Power Factor		0.99 / 1.00 / 1.00	0.85 lead. / 1.00 / 0.85 lag.
Reactive Power			±169 Var Volt-VAr
Voltage	@240 V @208 V	211.2 / 240 / 264 V 183 / 208 / 228.8 V	
Max. Current	@240 V @208 V	1.33 A 1.54 A	
DC/AC CEC Conversion Efficiency	@240 V @208 V	96.0% 95.5%	
Max. Units Per 20 A Branch Circuit	@240 V @208 V	12 (single phase) 10 (two pole) wye	
Power		320 W, 320 VA	

No active phase balancing for 3 phase installations

DC Power Data			
	SPR-X21-335-BLK-D-AC	SPR-X20-327-D-AC	
Nominal Power ⁴ (Pnom)	335 W	327 W	
Power Tolerance	+5/-0%	+5/-0%	
Avg. Panel Efficiency ⁵	21.0%	20.4%	
Temp. Coef. (Power)	-0.29%/°C		
Three bypass diodes			
Shade Tolerance • Ir	ntegrated module-level ma	aximum power point	
	tracking		

Tested Operating Conditions	
Operating Temp.	–40° F to +185° F (–40° C to +85° C)
Max. Ambient Temp.	122° F (50° C)
Max. Load	Wind: 62 psf, 3000 Pa, 305 kg/m² front & back
	Snow: 125 psf, 6000 Pa, 611 kg/m² front
Impact Resistance	1 inch (25 mm) diameter hail at 52 mph (23 m/s)

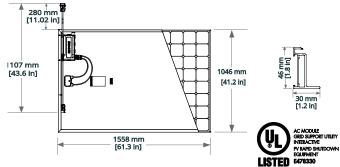
Mechanical Data	
Solar Cells	96 Monocrystalline Maxeon Gen III
Front Glass	High-transmission tempered glass with anti-
	reflective coating
Environmental Rating	Outdoor rated
Frame	Class 1 black anodized (highest AAMA rating)
Weight	45.5 lbs (20.6 kg)
Recommended Max. Module Spacing	1.3 in. (33 mm)

¹Highest of over 3,200 silicon solar panels, Photon Module Survey, Feb. 2014 ²#1 rank in "PV Module Durability Initiative Public Report," Fraunhofer CSE, Feb 2013. Five out of the top eight largest manufacturers were tested. Campeau, Z. et al. "SunPower Module Degradation Rate," SunPower white paper, Feb 2013. See www.sunpower.com/facts for details. ³Factory set to 1547a-2014 default settings. CA Rule 21 default settings profile set during commissioning. See the *Equinox Installation Guide* #518101 for more information. ⁴Standard Test Conditions (1000 W/m² irradiance, AM 1.5, 25° C). NREL calibration standard: SOMS current, LACCS FF and voltage. All DC voltage is fully contained within the module. ⁵Based on average of measured power values during production.

See www.sunpower.com/facts for more reference information.

For more details, see extended datasheet: www.sunpower.com/datasheets.

	Warranties and Certifications
Warranties	• 25-year limited power warranty
warranties	 25-year limited product warranty
Certifications	 UL listed to UL 1741 SA SRDs: IEEE 1547-2003, IEEE 1547a-2014, CA Rule 21 Phase 1 PV Rapid Shutdown Equipment Equipment Grounding UL 6703, UL 9703 Connectors and cables (load break disconnection) UL 1741 AC Module (Type 2 fire rating) Enables installation in accordance with: NEC 690.6 NEC 690.12 Rapid Shutdown (inside and outside the array) NEC 690.15 AC Connectors, 690.33(A) – (E)(1) FCC and ICES-003 Class B When used with InvisiMount racking (UL 2703): Integrated grounding and bonding
PID Test	· Class A fire rated Potential-induced degradation free



Please read the safety and installation instructions for details.

518983 RevB

Module Fire Performance: Type 2

©May 2017 SunPower Corporation. All rights reserved. SUNPOWER, the SUNPOWER logo, MAXEON and InvisiMount are trademarks or registered trademarks of SunPower Corporation in the U.S. and other countries as well. Specifications included in this datasheet are subject to change without notice.

SUNPOWER[®]